

# How do I connect to RocketChat?

---

To connect to a RocketChat server through a web browser, enter the desired server address in the browser's address bar such as

<https://chat.pv.eazy.cloud>.

---

## **Step 01**

**Via Mail:**

You have been invited to PV Chat powered by eazy.cloud



Von [no-reply@eazy.cloud](mailto:no-reply@eazy.cloud)  
An [\[redacted\]](#)

🗣️ Es wurde die Sprache Englisch erkannt. Möchten Sie die Nachricht [jetzt](#) oder [nie](#) übersetzen.

RINOVASOL®

## Welcome to PV Chat

Visit <https://chat.pv.eazy.cloud> and try the best open source chat solution available today!





Join Chat

1.



[Blog](#) | [Github](#) | [Facebook](#) | [Instagram](#)

© Rocket.Chat Technologies Corp.

Made with ❤️ in      

## Step 02

# RINOVASOL<sup>©</sup>

Login

[Forgot your password?](#)

[Register a new account](#)

2.

By proceeding you are agreeing to our [Terms of Service](#), [Privacy Policy](#) and [Legal Notice](#).

Powered by [Open Source Chat Platform Rocket.Chat](#).

## Step 03



Register a new account

3.

[Back to login](#)

By proceeding you are agreeing to our [Terms of Service](#), [Privacy Policy](#) and [Legal Notice](#).

Powered by [Open Source Chat Platform Rocket.Chat](#).

## Step 04



## REGISTRATION SUCCEEDED

Before you can login, your account must be manually activated by an administrator.

Please wait, this can take some time.

[Back to login](#)

By proceeding you are agreeing to our [Terms of Service](#), [Privacy Policy](#) and [Legal Notice](#).

Powered by [Open Source Chat Platform Rocket.Chat](#).

**Please wait until an Administrator has to activated your account!**

---

**Step 05**

Hi 

Please, click on the button below to confirm your email address.

Verify your email

[Blog](#) | [Github](#) | [Facebook](#) | [Instagram](#)

© Rocket.Chat Technologies Corp.

Made with ❤️ in      

next Step:

Rocket.Chat desktop & mobile apps ->

[Link \(Click me\)](#)